

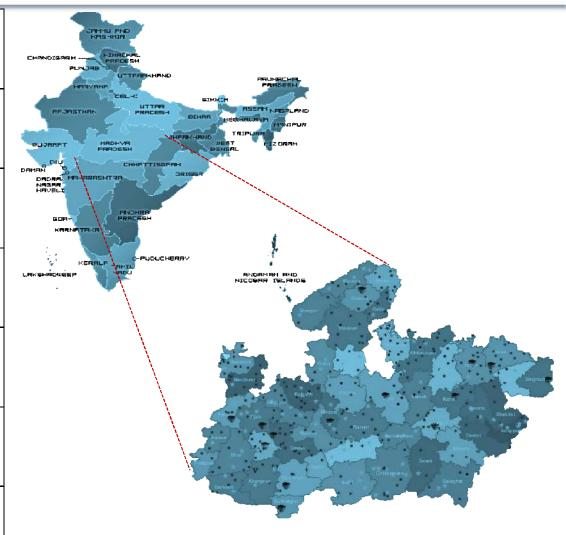


50th Meeting of the Central Sanctioning cum Monitoring Committee(CSMC) under Pradhan Mantri Awas Yojana - Housing For All

27th December, 2019

Madhya Pradesh: Urban Profile

Total Population	7.25 Crore
Total Urban Population	2.01 Crore
Percentage of Urban Population	27.58 %
No. of Urban Local Bodies (ULBs)	378
Municipal Corporations	16
Municipal Councils	98
Nagar Parishads	264



Housing For All ó Funding Pattern

S. No.	Option	Central Government Initiative	State Government Share	Type of Beneficiary
1	"In-Situ" Slum Redevelopment (ISSR) with participation of private developers using land as a resource	Subsidy of amount of INR 1 lakh	Free of Cost Land	EWS
2	Affordable Housing through Credit Linked Subsidy Scheme (CLSS)	Interest Subsidy of upto 6.5/4/3 % on loan upto INR 6/9/12 lakhs for 20 years		EWS & LIG / MIG-1 / MIG-2
3	Affordable Housing in Partnership (AHP) with Public & Private sectors	Subsidy of amount of INR 1.5 lakh	Subsidy of amount of INR 1.50 lakh for Slum Dwellers	
4	Subsidy for Beneficiary- Led Individual House Construction (BLC)	Subsidy of amount of INR 1.5 lakh	Subsidy of amount of INR 1 lakh	EWS

Progress of PMAY(U)

Indicators	Current Status (No.)
■ Cities Approved	378
■ Demand Survey Completed	378
■ Total Demand	11.52 Lakh
Status of Survey Entry	10,56,791 Survey Data entered by ULBs
 Demand received through Common Service Centre and Online Application 	4,53,149
Cases accepted/rejected	2,15,373
■ Whether HFAPoA Submitted	Yes, For all 378 Towns
■ Whether AIP Submitted	Yes
■ SLTC/CLTC staffs approved vs. placed	SLTC:10 vs 10 / CLTC: 449 vs 521
■ Target of DUs in 2019-20	Sanctioning: 9.00 Lakh DUs Completion: 3.00 Lakh DUs
■ State Budgetary Provision for PMAY (U) in 2019-20	As per provision of GoI matching budgetary provisions is ensured in state budget

Interface with MIS

Indicators	Current Status (No.)
■Projects approved:	1,423
■Projects entered (7A/B/C/D)	1,423
■DUs approved under BLC	5,69,349
■Beneficiaries attached	4,99,541
Beneficiary Attachment Made (%)	87.74%
■Geo-tagged Points	13,34,114 (No. of Unique Houses Geo-Tagged: 4,01,312)

Details of Approved Projects

	No. of	No. of Dwelling Units					
Vertical of the Scheme	Cities/ Projects	EWS	LIG	MIG-I	MIG-II	Total	
Affordable Housing in Partnership (AHP)	47/76	1,42,080	48,708	18,150	88	2,09,026	
Beneficiary Led Construction (BLC)	374/1343	5,69,349	-	-	-	5,69,349	
In-Situ Slum Redevelopment (ISSR)	3/4	2,172	-	-	-	2,172	
Sub-Total Projects Approved by GoI:	4/X/I/I/	7,13,601	48,708	18,150	88	7,80,547	
Credit Linked Subsidy Scheme (CLSS)	-	15,478	20,949	7,407	758	44,592	
Total:	378/1,423	7,29,079	69,657	25,557	846	8,25,139	

Physical Progress of Approved Projects as per MPR

Verticals	Approved DUs	Foundation / Plinth	Lintel	Roof	Total	Completed
AHP (Excluding 66,946 LIG/MIG DUs)	1,43,104	10,694	4,664	17,328	32,686	16,144
BLC (N)	5,69,436	66,801	32,074	27,455	1,26,330	2,15,540
ISSR	2,172	-	-	_	1	_
Sub-Total of Approved Projects:	7 14 717	77,495	36,738	44,783	1,59,016	2,31,684
CLSS (Including LIG/MIG DUs)	47,209	0	0	0	0	47,209
Total:	7,61,921	77,495	36,738	44,783	1,59,016	2,78,893

Agenda:

Approval of Detailed Project Reports (DPRs) under BLC Vertical

Rs. in Crore

SLAC Date	No of Towns / Projects	No. of EWS DUs	Project Cost	Central Share	State Share	ULB Share	EWS Beneficiary Share
16 th December 2019	32	13,276	510.5352	199.140	132.76	1	178.6352

Project Proposal Brief

(Amount Rs. in Crore)

Verticals	ISSR	AHP	BLC (New)	BLC (E)	Remarks
■No. of Projects	_	-	32	-	-
■No. of DUs	_	-	13,276	-	-
Project Cost	_	-	510.5352	-	-
Central Share	-	-	199.140	-	-
State Share	_	-	132.76	-	-
■ULB/ Implementing agency Share	-	-	-	-	-
Beneficiary Share	-	-	178.6352	-	-
PPP / LIG / MIG / HIG / Commercial	_	-	-	-	-

(Amount Rs. in Lakh)

Verticals	Per Unit Cost	Central Share	State Share	ULB/ Implementing agency Share	Share	Completion Time
BLC (N)	3.85	1.50	1.00	For Infrastructure	1.35	12/18 months from the date of work commencement

City-Wise Details of DPR under Approval ó BLC

Rs. in Crore

S. No.	Name of City	No. of EWS DUs	Project Cost	Central Share	State Share	EWS Beneficiary
1	Agar	98	3.7689	1.470	0.98	Share 1.3189
2	Agar					
2	Amarpatan	278	10.6913		2.78	
3	Badoda-Sheopur	308	11.8580	4.620	3.08	4.1580
4	Barghat	80	3.0766	1.200	0.80	1.0766
5	Buxwaha	35	1.3460	0.525	0.35	0.4710
6	Chandia	1,110	42.7350	16.650	11.10	14.9850
7	Dhamnod-Ratlam	22	0.8461	0.330	0.22	0.2961
8	Dharampuri	995	38.3075	14.925	9.95	13.4325
9	Gairatganj	791	30.4203	11.865	7.91	10.6453
10	Garhakota	737	28.3435	11.055	7.37	9.9185
11	Gotegaon	414	15.9216	6.210	4.14	5.5716
12	Hatod	311	11.9735	4.665	3.11	4.1985
13	Jhabua	108	4.1535	1.620	1.08	1.4535
14	Khandwa	608	23.3988	9.120	6.08	8.1988
15	Khetia	305	11.7297	4.575	3.05	4.1047
16	Kothri-Sehore	250	9.6145	3.750	2.50	3,3645

City-Wise Details of DPR under Approval ó BLC

Rs. in Crore

S. No.	Name of City	No. of EWS DUs	Project Cost	Central Share	State Share	EWS Beneficiary Share
17	Kumbhraj	622	23.9470	9.330	6.22	8.3970
18	Luvkush Nagar	255	9.8068	3.825	2.55	3.4318
19	Maihar	2,062	79.3870	30.930	20.62	27.8370
20	Mandla	117	4.4996	1.755	1.17	1.5746
21	Mungaoli	162	5.9454	2.430	1.62	1.8954
22	Niwari	193	7.4224	2.895	1.93	2.5974
23	Panagar	178	6.8455	2.670	1.78	2.3955
24	Piploda	105	4.0381	1.575	1.05	1.4131
25	Raghogarh-Vijaypur	956	36.7658	14.340	9.56	12.8658
26	Rehti	163	6.2687	2.445	1.63	2.1937
27	Rewa	300	11.5374	4.500	3.00	4.0374
28	Sendhwa-Barwani	302	11.6224	4.530	3.02	4.0724
29	Seoni	121	4.6534	1.815	1.21	1.6284
30	Shahpura-Dindori	575	22.1134	8.625	5.75	7.7384
31	Sihora	490	18.8444	7.350	4.90	6.5944
32	Susner	225	8.6531	3.375	2.25	3.0281
	Total	: 13,276	510.5352	199.140	132.76	178,6352



Angikaar Campaign in Madhya Pradesh



Progress of Angikaar Campaign

S. No.	Indicator	Current Status
1	Number of ARPs Registered	4,527
2	No. of Beneficiaries Targeted for Need Assessment	2,95,787
3	Need Assessment Done	2,52,000 (85%)
4	No. of Events Conducted	3,093
5	No. of Beneficiaries Covered through Door to Door Events	1,44,545
6	No. of Beneficiaries Attended City/Ward Level Events	4,48,537

Financial Literacy Campaign



Financial Literacy Campaign



State Level Workshop of Credit Linked Subsidy Scheme (CLSS)



Promotion of Credit Linked Subsidy Scheme (CLSS)











Photographs Affordable Housing in Partnership (AHP)




















Photographs Beneficiary Led Construction (BLC)

























Khandwa

Katangi

Badwani Sendhwa Khandwa Hatod















Mandla

Lanjhi

Niwas







































Implementation of Angikaar Campaign in Madhya Pradesh

























Thank You...